


Thermally broken aluminium



A BRAND FAMOUSLY TRUSTED FOR 75 YEARS.

Enjoy our renowned craftsmanship and quality with the Stegbar EnviraSlim sliding and stacking door. Door heights of up to 2600mm allow you to connect the inside of your home with the outdoors while the slim frames deliver maximum views. Premium hardware and design details like the flush threshold sill provide outstanding performance and aesthetics that are built to last.

- Square slimline frame for a clean, minimalist style.
- Lowline sill profile helps achieve flush thresholds with matching heights inside and out.
- Overlapping interlocks provide uninterrupted views.
- Two types of interlockers depending on your performance needs.
- Handle with integrated lock and snib.
- Bespoke heavy-duty 32mm roller system provides smooth and easy operation and installation.
- Integrated insect screen channel suits standard screens.
- Double glazing prevents heat transfer between inside and outside and promotes high-performance energy efficiency.
- Mohair seals improve sealing between panels for energy and acoustic performance.
- Concealed, shadow-line drainage slots.
- Available in a variety of configurations for design flexibility.
- Panels can be reversed on-site allowing for handling flexibility pre or post-installation.
- Panels are removable by lifting the sash up into the head, for easy maintenance of rollers and tracks.
- A range of glazing options to improve comfort, serenity, security and privacy.



Thermally Broken Frames

Provide optimum energy performance, reduce energy costs, and improve comfort.

1



Thermally broken aluminium

SPECIFICATIONS

Product	Sliding and Stacking Doors	
Product series	EnviraSlim	
Frame profile	Sliding door – 106mm x 35mm. Stacking door – 172mm x 35mm	
Sill	Accessible sill as standard	
Max frame	2600mm high	
Max sash	2545mm high x 1500mm wide Max weight 200kgs	
Sash profile	Stiles – 60mm. Rails – 84mm. Interlock – 46mm	
Glazing	20mm Double glazing only	
BAL rating	BAL40	
Seal type	Mohair with a fin	
Colour options	Black Matt, White Gloss, Surfmist Satin and Monument Matt	
Screen options	Insect screens and safety screens	
Hardware	D Handle with integrated snib (inner) and slim handle (outer)	
Installation	By builder or Stegbar installation service	
Warranty	10-year warranty	

For full range of configurations and standard sizes refer to the standard size and range charts.



Achieve flush thresholds with matching heights inside and out.

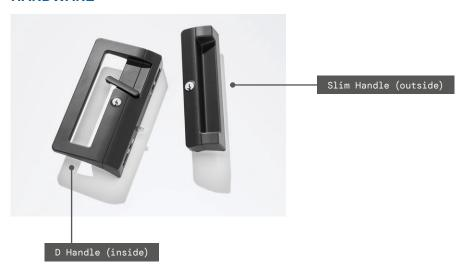
PERFORMANCE

Acoustic Performance		
Performance Criteria	Glass Type	
RW32	Double glazing – 4/12Ar/4	
RW32	Double glazing – 6/8Ar/6	
RW34	Double glazing – 4/10Ar/6.38 Lam	
RW34	Double glazing – 6/6Ar/10.38 Lam	
RW35	Double glazing – 4/10Ar/6.5 Vlam Hush	
Wind & Water Performance		
Performance Criteria	Rating	
SLS	800Pa	
ULS	2000Pa	
Water	200Pa	
N Rating	N4	
Thermal Performance		
Performance Criteria	Rating	
Double Glazed Uw Range	1.7 – 2.8	
Double Glazed SHGC Range	0.20 - 0.64	



Thermally broken aluminium

HARDWARE



SCREENS







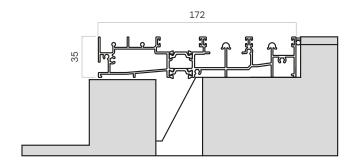
Thermally broken aluminium

SILL BUILDING IN DETAILS

172mm Stacking door sill



Flush threshold shown above



Standard threshold

172

Flush threshold

Concrete cutout is the responsibility of the builder.



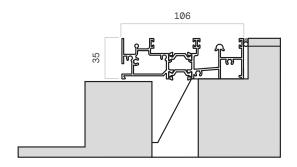
Thermally broken aluminium

SILL BUILDING IN DETAILS

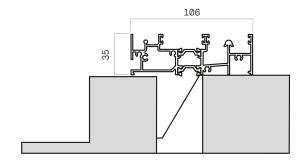
106mm Stacking door sill



Flush threshold shown above



Concrete cutout is the responsibility of the builder.



Standard threshold